
2018

AIR BRAKES & INDUSTRIAL CATALOGUE



AIRBRAKE	& INDUSTRIAL	
	Parts Listing	5
	ABS Valves & Cables	6
	Air Dryers & Filters	7
	• Air Horn Equipment	9
	Air Reservoirs	9
	Air Suspension	10
	• Air Wipers	11
	• Brake Booster	12
	Check Valves	13
	Clamps, Washers, O-Rings & Tubing	14
	• Clutch	17
	Compressors & Repair Kits	18
	• Couplings	22
	• Drain Valves	25
	Electrical Couplers & Suzie Coil	26
	• Fittings	27
	Foot Valves	36
	• Gauges	38
	• Gearbox Valves	38
	Grease Nipples	39
	Hand Control Valves	40

TERMS & CONDITIONS: The information contained in this catalogue has been designed to make parts identification easy. Reference to brands, trademarks or manufacturers part numbers is for reference and identification purposes only. Every effort has been made to ensure that all information supplied in this catalogue is correct and complete at time of printing. To the extent permissible in terms of the Consumer Protection Act No.68 of 2008, Torre Automotive (Pty) Ltd will not be responsible for any errors, omissions or exemptions however caused. The information contained in this catalogue supersedes all information in prior catalogues, and may not be reproduced without the prior written consent of Torre Automotive (Pty) Ltd.

AIRBRAKE	& INDUSTRIAL (CONT)	
	Parts Listing (Cont)	
	Hydraulic Brake Master Cylinder	44
	Hydraulic Clutch	45
	Hydraulic Wheel Cylinder	48
	Load Sensing Valves	49
	Pressure Switches	50
	Protection Valves	51
	Quick Release Valves	53
	• Regulators	54
	Relay Valves	54
	Safety Valves	57
	Slack Adjusters	57
	Solenoid Valves	58
	Spring Brakes	58
	Trailer Control Valves	61
	Unloader Valves	61
	Williams Controls	62
SA	Technical Information	
~	ABS Air Brake System Schematic	63
TERMS & C	CONDITIONS	
Warranty Poli	cy	64
Brands of TAS	Automotive	65

AIRB

HOW TO USE THE CATALOGUE

ABS VALVES &	CABLES -		Section
ABS Exciter Kit			Part description
Part no:	MAG3630/EX <		Part number
e d	Includes: 🔫	1	Additional information for product use
$\bigcirc \bigcirc$	Exciter rings		· · · · · · · · · · · · · · · · · · ·
$\bigcirc a$	Sensor cables	1	
	Bushes	1	
			Product image
	5 & REPAIR KITS 🗲		Section
Compressor		←	Part description
	MC1001	←	
Compressor		←	Part description
Compressor	MC1001	←	Part description Part number
Compressor	MC1001	-	Part description Part number
Compressor	MC1001 General use, low rpm 74mm Bore		Part description Part number
Compressor	MC1001 General use, low rpm 74mm Bore Single cylinder		Part description Part number
Compressor	MC1001 General use, low rpm 74mm Bore Single cylinder Air Cooled		Part description Part number
Compressor	MC1001 General use, low rpm 74mm Bore Single cylinder Air Cooled Self Lubrication		Part description Part number Additional information for product use
Compressor	MC1001 General use, low rpm 74mm Bore Single cylinder Air Cooled Self Lubrication Repair Kit		Part description Part number Additional information for product use
Compressor	MC1001 General use, low rpm 74mm Bore Single cylinder Air Cooled Self Lubrication Repair Kit Ring kit: MC1001A		Part description Part number Additional information for product use
Compressor	MC1001 General use, low rpm 74mm Bore Single cylinder Air Cooled Self Lubrication Repair Kit Ring kit: MC1001A Repair kit: MC1001B		Part description Part number Additional information for product use

MAGBRAKES is widely acclaimed for supplying quality airbrake parts and hydraulic cylinders to the heavy-duty airbrake industry in South Africa.

MAGBRAKES is not only recognised for its extensive range of airbrake, brass and steel fittings, adaptors, foot valves, actuators and comprehensive variety of grease nipples, but also for the design and installation of ABS, EBS and hydraulic brake kits for trucks and trailers, all done to SABS specification.

C

PARTS LISTING – AIRBRAKE & INDUSTRIAL

TAS Automotive has supplied quality airbrake and industrial products to the South African market for over 40 years. This is done in conjunction with MAGbrakes, an established and respected brand in the heavy commercial vehicle market.

MAGbrakes is widely acclaimed for supplying quality airbrake parts and hydraulic cylinders to the heavy-duty airbrake industry in South Africa. MAGbrakes is not only recognised for its extensive range of airbrake, brass and steel fittings, adaptors, foot valves, actuators and comprehensive variety of grease nipples, but also for the design and installation of ABS, EBS and hydraulic brake kits for trucks and trailers, all done to SABS specification. Airbrake & Industrial parts are grouped in accordance to product types and then sorted in alpha numerical order for ease of identification. Please note that any reference to manufacturers is for reference and identification purposes only.

ABS VALVES & CABLES

ABS Exciter Kit		
Part no:	MAG3630/EX	
60	Includes:	
$\bigcirc \mathcal{Q}$.	Exciter rings	
90	Sensor cables	
3 2 00 C	Bushes	

ABS Coupler		
Part no:	TC15P-EBS	
	15 Pin male plug	
	IS012098	

ABS Coupler		
Part no:	TC15S-EBS	
	15 Pin female socket	
	IS012098	

ABS Coupler		
Part no:	TC7P-EBS	
	7 Pin male plug	
	IS07638	

ABS Coupler		
Part no:	TC7S-EBS	
	7 Pin female socket	
	IS07638	

ABS/EBS Suzie		
Part no:	1381	
	7 Pin male to male	
	IS07638	

ABS/EBS Suzie		
Part no:	1381	
	15 Pin male to male	
	IS012098	
Of		

ABS/EBS Suzie

art no:	1383
	15 Pin male to male
	IS012098

ABS/EBS Suzie		
Part no:	1384	
	Metal plugs	
	7 Core 3.5m	
	1 x 12V, 1 x 24V	
-17		

ABS Exciter Ring	
Part no:	018500309
\bigcirc	100 Tooth

ABS Exciter Ring	
Part no:	059510409
	Sensor and cable

Sensor Bush	
Part no:	059512309
	Sensor Bush

Sensor Bush	
Part no:	400-500-081-0
	Wabco
	2S/2m, 4S/2m, 4S/3m
	Mixed power supply

ABS Cable	
Part no:	449-133-120-0
	Wabco
	12m Extension
	Male to female

ABS Cable	
Part no:	449-384-333-0
	Wabco
	6m Supply cable

ABS Cable	
Part no:	449-712-038-0
	Wabco
	3.8m Extension cable
	With sensor

AIR DRYERS & FILTERS

Compressor Filter	
Part no:	AG144
	Standard clamp
	Clamp size 1-1/4"

Part no:	F8
	10
	Workshop wall mount
	Glass inspection bowl
	Port size 1/2" NPT
W	

Line Filter Pneumatic	
Part no:	FR4
	Workshop wall mount
	Glass inspection bowl
	With regulator and gauge
	Port size 1/4" NPT
ă	

Line Filter Pneumatic	
Part no:	FR8
	Workshop wall mount
	Glass inspection bowl
	With regulator and gauge
	Port size 1/2" NPT
- cip	

Air Dryer Unit	
Part no:	KN33010
	Midland
	24V with heater
	1/8" Governor port
	Repair kit RN60A

Air Dryer Cartridge	
Part no:	MAC1000
	Universal screw on
	432-410-222-7
	Valves MV2029/MV2030



AIR DRYERS & FILTERS (CONT...)

Air Dryer Cartridge	
Part no:	MAC1001
	Bendix type
	American vehicles
	AD2

Air Dryer Unit	
Part no:	MAC1002
	Bendix type
	American vehicles
	AD9

Air Dryer Unit	
Part no:	MAC1003
	Scania
	432-410-927-2
	Nut on top

Air Dryer Unit	
Part no:	MV2029
	With unloader combination
	432-410-000-0
	MAC1000 cartridge
	Port size M22-M16

Air Dryer Unit	
Part no:	MV2030
	Without unloader
	432-410-083-0
	MAC1000 cartridge
	Port size M22-M16

Air Dryer Unit	
Part no:	MV2063
Ç	Nissan UD, Hino, Mitsubishi
	DR5

Air Dryer Unit	
Part no:	MV2076
	Mercedes-Benz Actros
	932-500-007-0
	Protection valve/dryer combination

Air Dryer Repair Kit	
Part no:	MV2081
	Purge valve repair
	AD9

Compressor Filter	
Part no:	RD50-4500
	MC1001 compressor
	Port size M22 male

AIR HORN EQUIPMENT:

AIR HORNS

Air Horn Single	
Part no:	2.010
*	Frequency 340Hz
	124 DB level
	Length 390mm

Air Horn Double	
Part no:	2.160
A A A A A A A A A A A A A A A A A A A	Frequency 335/425Hz
	122 DB level
	Length 440mm
All an	

Air Horn Single		
Part no:	2.400	
\$	Frequency 135Hz	
	121 DB level	
	Length 880mm	

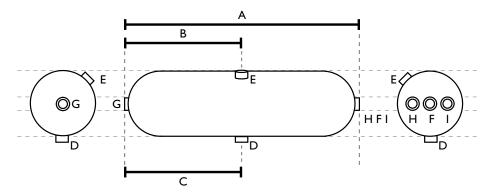
AIR HORN EQUIPMENT:

HORN CONTROL VALVES

Pedal Valve Button			
Part no:	3.128		
	Floor mount		
	6mm Pipe connections		
	Include inserts		

Hand Valve				
Part no:	3.129			
 -†©® °°	Cab roof mount			
	6mm Pipe connections			
	Include inserts			

AIR RESERVOIRS



	Volume		ĺ	Dimension	s			Po	rts			Duadrat
Part No.	Litre	Diameter	A	В	C	D	E	F	G	H	I	Bracket
AGA179	5	206mm	195mm									
MAG10	10	206mm	384mm	192mm	192mm	Х	Х	Х	Х			BA17
MAG20	20	206mm	692mm	346mm	346mm	Х	Х	Х	Х			BA17
MAG20-H	20	276mm	530mm		265mm	Х			Х	Х	Х	BA18
MAG30	30	276mm	580mm		290mm	Х			Х	Х	Х	BA18
MAG40	40	276mm	740mm		373mm	Х			Х	Х	Х	BA18
MAG60	60	276mm	1090mm		550mm	Х			Х	Х	Х	BA18

AIR SUSPENSION

AUXILIARY VALVES

Valve Brake			
Part no:	AE1141		
	Knorr Bremse		
	Automatic axle lift		
	Port size M16		

Valve Brake		
Part no:	MV2055	
	Manual raise lower	
~	Port size M14	

Valve Brake		
Part no:	463-084-020-0	
	Wabco	
	Automatic axle lift	
	Port size M16	

AIR SUSPENSION

LEVELLING VALVES

Valve Brake			
Part no:	MV2056		
	Medium/slow flow with rod 13bar		
	Port size M12		
	Nominal diameter 3mm		
	Flow rate 260L/min		

Valve Brake			
Part no:	MV2057		
	Medium/slow flow with rod 12.5bar		
	Port size M12		
	Nominal diameter 3mm		
	Flow rate 260L/min		

Valve Brake			
Part no:	464-006-002-0		
	Medium/high flow with rod		
	Port size M12		
	Nominal diameter 3mm		
	Flow rate 360L/min		

Valve Brake		
Part no:	612-017-061	
	Medium/slow flow with rod	
	Port size M12	
	Nominal diameter 1.25mm	
	Flow rate 260L/min	

Valve Brake		
Part no:	612-025-001	
	Lower axle linkage	

Valve Brake	
Part no:	612-035-051
	Medium/high flow with rod
	Port size M8 push in
	Nominal diameter 3mm
	Flow rate 400L/min

AIRBRAKE & INDUSTRIAL

AIR WIPER

ARMS

Wiper Arm Single	
Part no:	C1503-18
	Length 457mm
	18" Blade
	Arm pivot to blade connection

Wiper Arm Single	
Part no:	C1503-20
	Length 508mm
	20" Blade
	Arm pivot to blade connection

AIR WIPER

CONTROLS

Wiper Control	
Part no:	GC61
9	No park feature
	Returns to rest position
	New motor
	Port size 1/8"

Wiper Control	
Part no:	K110-3
	With park feature
	Returns to rest position
	Old motor
	Port size 1/8"

Wiper Control	
Part no:	K110-7
	With park feature
	Returns to rest position
	New motor
	Port Size 1/8"

AIR WIPER

MOTORS

Wiper Motor	
Part no:	M582-1-90
	Port size 3/8"
	90° Sweep angle

Wiper Motor	
Part no:	M582-1-105
	Port size 1/4"
	105º Sweep angle

AIR WIPER

BLADES

Wiper Blade	
Part no:	C1100-18
	Single flat blade
	18″ Blade
	Length 457mm

Wiper Blade	
Part no:	C1100-20
	Single flat blade
	20" Blade
	Length 508mm

Wiper Blade	
Part no:	C1100-22
	Single flat blade
	22" Blade
	Length 558mm

PARTS LISTING

AIR WIPER

SHAFT ASSEMBLIES

Wiper Shaft	
Part no:	F876-4
6 —0	4"
	Length 203mm
	With nuts and washers

Wiper Shaft	
Part no:	F876-5
6 —:	5"
	Length 229mm
	With nuts and washers

BRAKE BOOSTER

PISTON TYPE

Booster Piston	
Part no:	340-005-001
	Force @ 600kPa @ 1/3 stroke
	Force 4200N
	Port size M22
	Clevis diameter 100mm

Booster Piston	
Part no:	340-008-001
	Force @ 600kPa @ 1/3 stroke
	Force 6700N
	Port size M22
	Clevis diameter 125mm

Booster Piston	
Part no:	340-013-001
	Force @ 600kPa @ 1/3 stroke
	Force 9700N
	Port size M22
	Clevis diameter 150mm

Booster Piston	
Part no:	340-034-201
	Force @ 680kPa @ 1/3 stroke
	Force 4050N
	Port size M16
	Clevis diameter 90mm
	1.75" x 12 UNS

BRAKE BOOSTER

SINGLE DIAPHRAGM

Booster Single Diaphragm	
Part no:	9-3000
	Туре 9
	Port size 3/8" BSP
	Clevis pin diameter 12.7mm
	Stroke length 45mm

Booster Single Diaphragm	
Part no:	12-3000
	Туре 12
	Port size 3/8" BSP
	Clevis pin diameter 12.7mm
	Stroke length 45mm

Booster Single Diaphragm	
Part no:	16-3000
	Туре 16
	Port size 3/8" BSP
	Clevis pin diameter 12.7mm
	Stroke length 57mm

Booster Single Diaphragm	
Part no:	20-3000
	Туре 20
	Port size 3/8" BSP
	Clevis pin diameter 12.7mm
	Stroke length 57mm

AIRBRAKE & INDUSTRIAL



Booster Single Diaphragm	
Part no:	24-3000
	Туре 24
	Port size 3/8" BSP
	Clevis pin diameter 12.7mm
	Stroke length 57mm

Booster Single Diaphragm	
Part no:	30-3000
	Туре 30
	Port size 3/8" BSP
	Clevis pin diameter 12.7mm
	Stroke length 64mm

Booster Single Diaphragm	
Part no:	36-3000
	Туре 36
	Port size 3/8" BSP
	Clevis pin diameter 12.7mm
	Stroke length 76mm

CHECK VALVES

DOUBLE

Double Check Valve	
Part no:	KN25060
lêb	Inlet 3/8" female
	Outlet 3/8" female

Double Check Valve	
Part no:	7200
	Sealco
	Extra 1/4" port
	Inlet 1/2" female
	Outlet 1/2" female

Double Check Valve	
Part no:	333-001-001
	Inlet M22 female
	Outlet M22 female

BRAKE BOOSTER

VACUUM TYPE

Booster Vacuum Pull	
Part no:	OB651
	Port size 1/4" BSP
	Pull force 1.3KN
	Max stroke 90mm
	Work stroke 45mm
	Mounting M12 bolt 75mm centres
	Diaphragm BM 21037

Double Check Valve	
Part no:	434-208-029-0
	Wabco
	Inlet M22 female
	Outlet M22 female

PARTS LISTING

CHECK VALVES

SINGLE

Single Check Valve	
Part no:	KN23000
	Midland type
	Inlet 1/2" female
	Outlet 1/2" male

Single Check Valve	
Part no:	KN23010
	Midland type
	Inlet 3/8" female
	Outlet 3/8" male

Single Check Valve	
Part no:	KN23040
	Midland type
	Inlet 3/4" female
	Outlet 3/4" male

Single Check Valve	
Part no:	PV105
	Vacuum
	Inlet 1/2" female
	Outlet 1/2" female

Single Check Valve	
Part no:	2200-1/2
	Sealco
	Inlet 1/2" female
	Outlet 1/2" female

Single Check Valve	
Part no:	2200-3/4
	Sealco
	Inlet 3/4" female
	Outlet 3/4" female

Single Check Valve	
Part no:	314-001-001
	Inlet M22 female
	Outlet M22 female

Single Check Valve	
Part no:	44510-1090
	Toyota Hino
	Inlet 3/8" female
	Outlet 3/8" female

CLAMPS, WASHERS, O-RINGS & TUBING

P Clamp	
Part no:	AC18852
52	Rubber Coated
	Pipe OD 8mm

P Clamp	
Part no:	AC18853
52	Rubber Coated
	Pipe OD 10mm

P Clamp

r clump	
Part no:	AC18854
	Rubber Coated
	Pipe OD 12mm

AIRBRAKE & INDUSTRIAL

Aluminium Washer	
Part no:	AW1216
	M12
	12.20 x 15.40 x 1.5
U	

Aluminium Washer	
Part no:	AW1418
	M14
	14.20 x 19.90 x 1.5

Aluminium Washer	
Part no:	AW1620
	M16
	16.20 x 21.90 x 1.5

Aluminium Washer	
Part no:	AW1822
	M18
	18.20 x 21.90 x 1.5
0	

Aluminium Washer	
Part no:	AW2227
	M22
	22.20 x 26.90 x 1.5
0	

Aluminium Washer	
Part no:	AW2632
	M26
	26 x 32 x 1.5
0	

Hose Clamp	
Part no:	CO
Q	Rubber Hose
	Suits 3/8" hose

Hose Clamp	
Part no:	C1
Q	Rubber Hose
	Suits 1/2" hose
The second se	

0-Ring kit				
Part no:	ORK-IP400			
	Imperial assortment			
	400 O-rings			

0-Ring kit				
Part no:	ORK-M400			
	Metric assortment			
	400 O-rings			
00000				

P Clamp					
Part no:	PC1				
	Single non coated				
	Pipe OD 6mm				

P Clamp					
Part no: PC4					
	Single non coated				
	Pipe OD 12mm				

CLAMPS, WASHERS, O-RINGS & TUBING (CONT...)

0-Ring				
Part no:	2097603			
\bigcirc	M16			
	17.70 x 13.30 x 2.40			

0-Ring				
Part no:	2097605			
\bigcirc	M22			
	24.10 x 19.30 x 2.40			

Thrust Washer	
Part no:	2695603
\bigcirc	M16
	No O-ring

Thrust Washer				
Part no:	2695605			
\bigcirc	M22			
	No O-ring			

Bundy Tube Metric & Imperial (6m length)							
Part No: BTB-4,76 BTB-6 BTB-8 BTB-10 BTB-12							
Outer Dimension 3/16" 6mm 8mm 10mm 12mm							

Nylon Tube Black Imperial (30m Rolls)						
Part No: BTN-1/8 BTN-3/16 BTN-1/4 BTN-3/8 BTN-1/2						
Outer Dimension 1/8" 3/16" 1/4" 3/8" 1/2"						

Nylon Tube Black Metric (30m Rolls)							
Part No: BTN-3 BTN-4 BTN-5 BTN-6 BTN-8 BTN-9							
Outer Dimension	3mm	4mm	5mm	6mm	8mm	9mm	
Part No. BTN-10 BTN-11 BTN-12 BTN-14 BTN-15 BTN-16							
Outer Dimension	10mm	11mm	12mm	14mm	15mm	16mm	

Nylon Tube Colour Metric (30m Rolls)							
Part No: BTN-6B BTN-6R BTN-8B BTN-12R BTN-12Y							
Outer Dimension 6mm Blue 6mm Red 8mm Blue 12mm Red 12mm Yellow							

Rubber Hose Imperial			
Part No: BHP-3/8 BHP-1/2			
Inner Dimension 3/8" 1/2"		1/2"	

		Steel 1	ube Metric (6m lengt	:h)		
Part No.	BTS-6	BTS-8	BTS-10	BTS-12	BTS-15	BTS-18
Outer Dimension	6mm	8mm	10mm	12MM	15mm	18mm

AIRBRAKE & INDUSTRIAL

CLUTCH

AIRMASTERS

Airmaster		
Part no:	MV2044	
	MC815305	
	Short	
	Mitsubishi Fuso	
-	YBB-A105	

Airmaster		
Part no:	MV2045	
	20307040	
	Long	
	lsuzu	

Airmaster		
Part no:	MV2046	
	MC828264	
	Short	
	Mitsubishi Fuso	
V	YBB-A103	

Airmaster		
Part no:	MV2090	
	MC815402	
	Long	
	Nissan, Isuzu, Mitsubishi	
	YBB-A106	

Airmaster		
Part no:	MV2091	
	20307150	
	Short	
	lsuzu	
4		

Airmaster		
Part no:	MV2092	
	MC828265	
	Long	
	Mitsubishi	
\bigcirc	YBB-A104	

CLUTCH

BOOSTERS

Clutch Booster		
Part no:	MV2028	
	Mercedes-Benz	
	970-051-131-0	
	Diameter 85mm	
	Port M16-M14	

Clutch Booster		
Part no:	MV2047	
	Hino/Nissan	
(100000)-	Diameter 75mm	
	VG3204	

Clutch Booster		
Part no:	MV2052	
	MAN F80/85	
	Diameter 90mm	
	VG3156	

Clutch Booster		
Part no:	MV2058	
-	Mercedes-Benz	
	970-051-176-0	
	Diameter 108mm	
	Stroke 85mm	

Clutch Booster	
Part no:	MV2059
	Mercedes-Benz Actros
	970-051-431-0
	Diameter 108mm
	Stroke 85mm

Clutch Booster	
Part no:	MV2060
	Mercedes-Benz
	970-051-159-0
	Diameter 108mm
	Stroke 75mm

PARTS LISTING

CLUTCH

BOOSTERS (CONT...)

Clutch Booster	
Part no:	642-01608
	Japanese, Hino, Nissan, Isuzu, Mitsubishi
	Diameter 70mm
	Port M14
	Port M12

Clutch Booster

Part no:	642-03502
	Japanese, Hino, Nissan, Isuzu, Mitsubishi
	Diameter 90mm
	Port M14
	Port M12

COMPRESSORS & REPAIR KITS

Compressor	
Part no:	MC1001
	General use, low rpm
	74mm Bore
	Single cylinder
<u>_</u>	Air Cooled
	Self Lubrication
	Repair Kit
	Ring kit: MC1001A
144	Repair kit: MC1001B
	Conrod: MC1001C
	Bearing: MC1001D

Compressor	
Part no:	MC1001MOD
	General use, with pulley, low rpm
	74mm Bore
1-25	Single cylinder
	Air cooled
	Self lubrication
	Repair Kit
	Ring kit: MC1001A
	Repair kit: MC1001B
	Conrod: MC1001C
	Bearing: MC1001D

Compressor	
Part no:	MC1002
	Belt drive
	60mm Bore
	Single cylinder
	Air cooled
	Engine lubrication
	Repair Kit
	Ring kit: MC1002D
WZ SE	Repair kit: MC1002A
	Conrod: MC1002F
	Bearing: MC1002E
	Head kit: MC1002B
	Piston: MC1002C

Compressor	
Part no:	MC1003
	General use 3400rpm
	75mm Bore
	Single cylinder
	Air cooled
	Selflubrication
	Repair Kit
	Ring kit: MC1003A
	Repair kit: MC1003B
	Conrod: MC1003C
	Bearing: MC1003D

AIRBRAKE & INDUSTRIAL

Compressor	
Part no:	MC1004
	Mercedes-Benz Axor 0M457
	88mm Bore
	Single cylinder
	Water cooled
	Engine lubrication
	Repair Kit
	Ring kit: MC1004A
	Repair kit: MC1004B
	Conrod: MC1004D
	Head kit: MC1004C

Compressor	
Part no:	MC1007
	MAN F2000
	90mm Bore
	Twin cylinder
	Water cooled
	Engine lubrication
	Repair Kit
	Ring kit: MC1007A
	Repair kit: MC1007B
	Conrod: MC1007C

Compressor	
Part no:	MC1005
	Mercedes-Benz 0M355/360A
	88mm Bore
	Single cylinder
	Air cooled
	Engine lubrication
	Repair Kit
	Ring kit: MC1005A
	Repair kit: MC1005B
	Conrod: MC1005C
	Bearing: MC1005D

Compressor	
Part no:	MC1008
	lveco Series 170/190/220 /240
	80mm Bore
	Twin cylinder
	Water cooled
	Engine lubrication
	Repair Kit
	Ring kit: MC1008A
	Repair kit: MC1008B
	Conrod: MC1008C

Compressor	
Part no:	MC1006
	Mercedes/MAN 0M407/442
	90mm Bore
	Single cylinder
	Water cooled
	Engine lubrication
	Repair Kit
	Ring kit: MC1006A
	Repair kit: MC1006B
	Conrod: MC1006C

Compressor	
Part no:	MC1009
	lveco Eurotech 180/440
	82mm Bore
	Twin cylinder
	Water cooled
	Engine lubrication
	Repair Kit
	Ring kit MC1009A
	Repair kit MC1009B
	Conrod MC1009C
	Bearing MC1009D

PARTS LISTING

COMPRESSORS & REPAIR KITS (CONT...)

Clutch Booster	
Part no:	MC1010
	Scania 113/143 non ESS
	75mm Bore
	Twin cylinder
	Water cooled
	Engine lubrication
1 TO TO TRO	Repair Kit
	Ring kit: MC1010A
	Repair kit: MC1010B
	Conrod: MC1010C
	Bearing: MC1010D

Compressor	
Part no:	MC1013
	Volvo B6B/B10R/FM12 with ESS
	88mm Bore
	Twin cylinder
	Water cooled
	Engine lubrication
	Repair Kit
	Ring kit: MC1013A
	Repair kit: MC1012B
	Conrod: MC1012C
	Bearing: MC1012D

Compressor	
Part no:	MC1011
	Volvo B7L
	88mm Bore
	Twin cylinder
	Water cooled
	Engine lubrication
	Repair Kit
	Ring kit: MC1011A
	Repair kit: MC1011B
	Conrod: MC1011C
	Bearing: MC1011D

MC1014
Volvo B7R
88mm Bore
Twin cylinder
Water cooled
Engine lubrication
Repair Kit
Ring kit: MC1014A
Repair kit: MC1014B
Conrod: MC1014C

Compressor	
Part no:	MC1012
	Volvo FH12/FH16 with ESS
	88mm Bore
	Twin cylinder
	Water cooled
	Engine lubrication
	Repair Kit
	Ring kit: MC1012A
	Repair kit: MC1012B
	Conrod: MC1012C
	Bearing: MC1012D

Compressor	
Part no:	MC1015
	Mercedes-Benz/ MAN 0M402/403/407
	90mm Bore
	Single cylinder
	Air cooled
	Engine lubrication
	Repair Kit
	Ring kit: MC1006A
	Repair kit: MC1006B
	Conrod: MC1006C

AIRBRAKE & INDUSTRIAL

Compressor	
Part no:	MC1016
	Mercedes-Benz/MAN OM402/403/407
	90mm Bore
	Single cylinder
	Water cooled
	Engine lubrication
	Repair Kit
	Ring kit: MC1006A
	Repair kit: MC1006B
	Conrod: MC1006C

Compressor	
Part no:	MC1019
	Mercedes-Benz 0M355
	90mm Bore
	Single cylinder
	Air cooled
	Engine lubrication
	Repair Kit
	Ring kit: MC1019A
	Repair kit: MC1019B
	Conrod: MC1019C

Compressor	
Part no:	MC1017
	Mercedes-Benz Atego
	85mm Bore
	Single cylinder
	Water cooled
	Engine lubrication
	Repair Kit
	Ring kit: MC1017A
	Repair kit: MC1017B
	Conrod: MC1017C

Compressor	
Part no:	MC1020
	Deutz
	75mm Bore
	Single cylinder
	Air cooled
	Engine lubrication
	Repair Kit
	Ring kit: MC1020A
	Repair kit: MC1020B
	Conrod: MC1020C
	Bearing: MC1020D

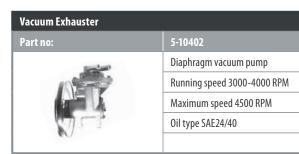
Compressor	
Part no:	MC1018
	Mercedes-Benz OM366LA
	75mm Bore
	Single cylinder
	Air cooled
	Engine lubrication
	Repair Kit
	Ring kit: MC1018A
	Repair kit: MC1018B
	Conrod: MC1018C
	Bearing: MC1018D

Compressor	
Part no:	MC1021
	Mercedes-Benz 0M366
	88mm Bore
	Single cylinder
	Air cooled
	Engine lubrication
	Repair Kit
	Ring kit: MC1021A
	Repair kit: MC1021B
	Conrod: MC1021C

PARTS LISTING

COMPRESSORS & REPAIR KITS (CONT...)

Clutch Booster	
Part no:	MC1022
	Deutz F8L413F
	88mm Bore
	Single cylinder
	Air cooled
	Engine lubrication
	Repair Kit
	Ring kit: MC1022A
	Repair kit: MC1022B
	Conrod: MC1022C



Coupler	
Part no:	AF4001B
	Thread male 1/4"

Connector	
Part no:	AF4002
	Thread male 1/8″

Connector	
Part no:	AF4004
	Thread male 1/4"

Connector	
Part no:	AF4024
	Hose ID 1/4"

Connector	
Part no:	AF4025
	Hose ID 5/16"

Connector	
Part no:	AF4026
	Hose ID 3/8″

COUPLINGS

AIR LINE COUPLERS

Air Chuck	
Part no:	AF30
¢	Thread female 1/8"

Coupler	
Part no:	AF4000
	Thread female 1/4"

AIRBRAKE & INDUSTRIAL

Connector	
Part no:	AF40014
	Thread female 1/4"

Blow Gun	
Part no:	4785
	Thread female 1/8"

COUPLINGS:

DRAIN COCKS & VALVES

Valve Shut-off	
Part no:	BV-8
	Thread female 1/2"
	Ball type

Valve Shut-off	
Part no:	BV-12
	Thread female 3/4"
	Ball type

Drain Cock	
Part no:	201-2
T	Thread male 1/8"

Drain Cock	
Part no:	201-4
-9-	Thread male 1/4"

Drain Cock	
Part no:	204-2
	Thread male 1/8"

Drain Cock	
Part no:	204-4
	Thread male 1/4"

Valve Shut-off	
Part no:	295-4
	Thread female 1/4"
	Pipe 3 way

Valve Shut-off	
Part no:	363-4
Ţ	Thread female 1/4"

Valve Needle	
Part no:	462-4
	Tube OD 1/4"

PARTS LISTING

COUPLINGS:

F&J COUPLINGS

Coupling	
Part no:	BA6
	Female
	Thread 1/2" female

Coupling	
Part no:	BA6C
	Female
	Operating plug complete
	Thread 1/2" female

Coupling	
Part no:	BA7
	Short stem shut-off valve
	Female coupling
	Thread 1/2" female

Coupling	
Part no:	BA8
	Long stem shut-off valve
	Male coupling
	Thread 1/2" female

Coupling	
Part no:	BA10
	Bracket
0	

Coupling	
Part no:	BA12
	Dust flap

Coupling	
Part no:	BA13
	Complete female coupling
	Emergency with shut-off valve
	Thread 1/2" female

Coupling	
Part no:	BA14
	Complete male coupling
	Service with shut-off valve
	Thread 1/2" female

Coupling	
Part no:	BD1
	Male
	Thread 1/2" female

Coupling	
Part no:	BD8
	Operating plug
	Thread 1/2" female

Coupling	
Part no:	CF1-15
00000000000	Dummy with chain
TT Grand	Male coupling

Coupling	
Part no:	CM1-07
COCCOCCCCCCC	Dummy with chain
and the second s	Female coupling

Coupling	
Part no:	CW1-1
B	F&J Washer

AIRBRAKE & INDUSTRIAL

COUPLINGS

PALM COUPLINGS

Coupling	
Part no:	10405
0	Palm coupling seal

Coupling	
Part no:	11401
Connergy	Dummy with chain
	Palm coupling

Coupling	
Part no:	334-054-201
	Trailer service
	No shut-off valve
	Port size M16

Coupling	
Part no:	334-064-001
	Truck service
	With shut-off valve
	Port size M16
w la	

Coupling	
Part no:	334-071-001
	Truck emergency
	With shut-off valve
	Port size M22

Coupling	
Part no:	334-072-001
	Truck service
	With shut-off valve
	Port size M22
-	

Coupling	
Part no:	334-055-201
	Trailer emergency
	No shut-off valve
	Port size M16

Coupling	
Part no:	334-055-211
	Trailer emergency
	No shut-off valve
	Port size M22

Coupling	
Part no:	334-063-001
	Truck emergency
	With shut-off valve
	Port size M16

DRAIN VALVES

Drain Valve	
Part no:	315-016-001
	Grau
	Automatic
	Port size M22 male

Drain Valve	
Part no:	315-019-001
2	Standard
	Manual ring pull
	Port size M22 male

Drain Valve	
Part no:	KN24000
	Midland
	Automatic
	With ring pull and cable
	Port size 3/8 NPT

ELECTRICAL COUPLERS & SUZIE COILS

Junction Box	
Part no:	BE4
	Henred Fruehauf
	Black plastic 8 way
	Screw connection

Trailer Plug	
Part no:	ТС7Р
	7 Pin standard
	4 Pins 3 holes

Trailer Socket	
Part no:	TC7S
	7 Pin standard
	4 Holes 3 pins

Junction Box	
Part no:	TL3540-00
	8 Way screw connection
	See through plastic cover

Electrical Suzie	
Part no:	1372
	7 Core 1.25mm

Electrical Suzie	
Part no:	1373
	7 Core 1.60mm

Suzie Coil	
Part no:	1375
	Yellow service
	Thread 1/2" BSP

Suzie Coil		
Part no:	1376	
	Red emergency	
	Thread 1/2" BSP	

Electrical Suzie	
Part no:	1379
Q	Green Mamba
	7 Core
	Without plugs

Electrical Suzie	
Part no:	1380
\mathbf{Q}	Green Mamba
	7 Core
	With plugs

Suzie Coil	
Part no:	1375-VOLVO
	Yellow service
	Volvo specification
	Thread M16

Suzie Coil		
Part no:	1376-VOLVO	
	Red emergency	
	Volvo specification	
	Thread M16	

FITTINGS

BRASS AIR BRAKE

Ferrule		
	Part no:	Tube OD
	60N-10M	10mm
	60N-12M	12mm
	60N-3	3/16"
	60N-4	1/4"
	60N-5	5/16"
	60N-6	3/8"
	60N-6M	6mm
	60N-8	1/2"

Long Nut		
	Part no:	Tube OD
	61AB-4	1/4"
(III)	61AB-5	5/16"
	61AB-6	3/8"
	61AB-6M	6mm
	61AB-8	1/2″

Union		
	Part no:	Tube OD
	62AB-12M	12mm
	62AB-3	3/16"
	62AB-4	1/4"
	62AB-5	5/16"
and the local diversion of the local diversio	62AB-6	3/8"
	62AB-6M	6mm
	62AB-8	1/2″

Insert		
	Part no:	Tube OD
	63-3	3/16"
	63-4	1/4"
	63-5	5/16"
	63-6	3/8"
	63-8	1/2″

Union Tee		
	Part no:	Tube OD
	64AB-12M	12mm
	64AB-4	1/4"
	64AB-5	5/16"
	64AB-6	3/8"
	64AB-8	1/2"

Union Elbow

	Part no:	Tube OD
	65AB-10M	10mm
	65AB-12M	12mm
	65AB-8	1/2"

Male Connector Tube OD Thread 68AB-12M16 12mm M16 68AB-12M2 12mm 1/8" 68AB-12M22 12mm M22 68AB-12M4 12mm 1/4" 68AB-12M6 3/8" 12mm 68AB-12M8 12mm 1/2" 68AB-12M8P 1/2" BSP 12mm 68AB-3 3/16" 1/8" 68AB-4 1/4" 1/8" 1/4" 68AB-4A 1/4" 68AB-5 5/16" 1/8" 1/4" 5/16" 68AB-5A 68AB-6 3/8" 1/4" 68AB-6B 3/8" 3/8" 68AB-6M2 6mm 1/8" 1/4" 68AB-6M4 6mm 68AB-8 1/2" 3/8" 68AB-8A 1/2" 1/2" 1/4" 1/2" 68AB-8B

PARTS LISTING

FITTINGS

BRASS AIR BRAKE (CONT...)

Male Elbow			
	Part no:	Tube OD	Thread
	69AB-12M2	12mm	1/8"
	69AB-12M4	12mm	1/4"
	69AB-12M6	12mm	3/8"
	69AB-12M8	12mm	1/2"
	69AB-4	1/4"	1/8"
	69AB-4A	1/4"	1/4"
	69AB-6	3/8"	1/4"
	69AB-6B	3/8"	3/8"
	69AB-6M4	6mm	1/4"
	69AB-8	1/2"	3/8"
	69AB-8A	1/2"	1/2"
	69AB-8C	1/2″	1/8″

Male Run Tee			
	Part no:	Tube OD	Thread
	71AB-12M6	12mm	3/8"
	71AB-8	1/2"	1/2"
T			

Male Branch Tee			
	Part no:	Tube OD	Thread
	72AB-12M6	12mm	3/8"
	72AB-8	1/2″	3/8″

Bulkhead Connector		
	Part no:	Tube OD
	74AB-12M	12mm
	74AB-8	1/2"

Bulkhead Connector			
	Part no:	Tube OD	Hose ID
	75AB-12M6	12mm	1/2"

Bulkhead Connector			
	Part no:	Tube OD	Thread
	78AB-12M22	12mm	M22
	78AB-12M8	12mm	1/2"
	78AB-12M8F	12mm	1/2" Female
	78AB-12M8P6	12mm	1/2" BSP

FITTINGS

BRASS COMPRESSION

Ferrule			
	Part no:	Tube OD	
	60-2	1/8"	
	60-3	3/16"	
	60-4	1/4"	
	60-5	5/16"	
	60-6	3/8"	
	60-8	1/2"	

Pipe Nut				
	Part no:	Tube OD		
	61-2	1/8"		
	61-3	3/16"		
	61-4	1/4"		
	61-5	5/16"		
	61-6	3/8"		
	61-8	1/2"		

AIRBRAKE & INDUSTRIAL

Line Connector				
	Part no:	Tube OD		
	62-2	1/8"		
	62-3	3/16"		
	62-4	1/4"		
	62-5	5/16"		
	62-6	3/8"		
	62-8	1/2″		

Union Tee				
	Part no:	Tube OD		
	64-2	1/8"		
	64-3	3/16"		
	64-4	1/4"		
and the second s	64-5	5/16"		
	64-6	3/8"		
	64-8	1/2″		

Union Elbow				
	Part no:	Tube OD		
	65-2	1/8"		
	65-3	3/16"		
MINT	65-4	1/4"		
	65-5	5/16"		
N-A	65-6	3/8"		
	65-8	1/2″		

Female Connector				
	Part no:	Tube OD	Thread	
	66-2	1/8"	1/8"	
	66-3	3/16"	1/8"	
	66-4	1/4"	1/8"	
	66-4A	1/4"	1/4"	
Elloso	66-5	5/16"	1/8"	
	66-5A	5/16"	1/4"	
	66-6	3/4"	1/4"	
	66-8	1/2″	3/8″	

Male Connector			
	Part no:	Tube OD	Thread
	68-2	1/8"	1/8"
	68-3	3/16"	1/8"
	68-4	1/4"	1/8"
	68-4A	1/4"	1/4"
	68-5	5/16"	1/8"
	68-5A	5/16"	1/4"
	68-6	3/8"	1/4"
	68-6A	3/8"	1/8"
	68-6B	3/8"	3/8"
	68-6C	3/8"	1/2"
	68-8	1/2"	3/8"
	68-8A	1/2"	1/2"
	68-8C	1/2"	1/8"
	68-8B	1/2"	1/4"

Male Elbow

ELIDOW			
	Part no:	Tube OD	Thread
	69-2	1/8"	1/8"
	69-3	3/16"	1/8"
	69-4	1/4"	1/8"
	69-4A	1/4"	1/4"
	69-5	5/16"	1/8"
(THERE WAS	69-5A	5/16"	1/4"
AND	69-6	3/8"	1/4"
	69-6A	3/8"	1/8"
	69-6B	3/8"	3/8"
	69-6C	3/8"	1/2"
	69-8	1/2"	3/8"
	69-8A	1/2"	1/2"
	69-8B	1/2"	1/4"
	69-8C	1/2"	1/8"

Male Branch Tee				
	Part no:	Tube OD	Thread	
	72-3	3/16"	1/8"	
	72-4	1/4"	1/8"	
	72-4A	1/4"	1/4"	
	72-5	5/16"	1/8"	
	72-5A	5/16"	1/4"	
	72-6	3/8"	1/4"	
	72-8	1/2"	3/8"	

PARTS LISTING

FITTINGS

BRASS COMPRESSION (CONT...)

Bulkhead Connector				
	Part no:	Tube OD		
	74-4	1/4"		
	74-5	5/16"		
	74-6	3/8"		
	74-8	1/2″		

FITTINGS

BRASS PIPE

Stem Pipe Adaptor				
	Part no:	Hose ID	Tube OD	
	AF1-808	1/2"	1/2"	
	AF1-1208	1/2"	12mm	

Hose Splicers				
	Part no:	Tube OD		
	AF20	1/4"		
	AF21	5/16"		
	AF22M	3/8"		

Hosebarbs			
	Part no:	Thread Male	Hose ID
	AF203	1/8"	3/16"
	AF204	1/8"	1/4"
	AF205	1/8"	5/16"
	AF206	1/8"	3/8"
	AF208	1/8"	1/2"
	AF404	1/4"	1/4"
	AF405	1/4"	5/16"
	AF406	1/4"	3/8"
	AF408	1/4"	1/2"
	AF604	3/8"	1/4"
	AF605	3/8"	5/16"
	AF606	3/8"	3/8"
	AF608	3/8"	1/2"
	AF808	1/2"	1/2"
	AF1608	M16	1/2"
	AF2208	M22	1/2″

Hose Female Swivel			
	Part no:	Thread Female	Tube OD
	AF40A	1/4"	1/4"
	AF40B	1/4"	5/16"
	AF40C	1/4"	3/8"

Hose Tee			
	Part no:	Hose ID	
T	TP-12	1/2″	

Socket			
	Part no:	Thread	Thread
	103-2	1/8"	1/8"
	103-4	1/4"	1/4"
	103-6	3/8"	3/8"
	103-8	1/2"	1/2"
	104-42	1/4"	1/8"
	104-64	3/8"	1/4"

AIRBRAKE & INDUSTRIAL

Hex Plug			
	Part no:	Thread	
-	109-2	1/8"	
Miller A	109-4	1/4"	
ANNUAL C	109-6	3/8"	
	109-8	1/2"	
	109-22M	M22 x 1.5	

Female Elbow			
	Part no:	Thread Female	
	114-2	1/8"	
	114-4	1/4"	
	114-6	3/8"	
	114-8	1/2″	

Reducing Bush			
	Part no:	Thread Male	Thread Female
	110-4	1/4"	1/8"
	110-6	3/8"	1/4"
	110-6A	3/8"	1/8"
	110-8	1/2"	3/8"
	110-8A	1/2"	1/4"
	110-8B	1/2"	1/8"
AAAAAA	110-12	3/4"	1/2"
	110-12A	3/4"	3/8"
	110-12B	3/4"	1/4"
	110-142	M14	1/8"
	110-162	M16	1/8"
	110-164	M16	1/4"
	110-22A	M22 x 1.25	3/8"
	110-22B	M22 x 1.25	1/4"

Female Tee			
	Part no:	Thread Female	
	112-2	1/8"	
	112-4	1/4"	
	112-6	3/8"	
	112-8	1/2″	

Long Pipe Nipple				
	Part no:	Thread Male	Thread Female	
	113-2	1/8"	1/8"	
	113-4	1/4"	1/4"	
	113-6	3/8"	3/8"	
	113-8	1/2"	1/2"	

Male Branch Tee			
	Part no:	Thread Male	Thread Female
	115-2	1/8"	1/8"
	115-4	1/4"	1/4"
	115-6	3/8"	3/8"

Female Cross Piece			
	Part no:	Thread Female	
	116-4	1/4"	

Street Elbow			
	Part no:	Thread Male	Thread Female
	117-22	1/8"	1/8"
	117-42	1/8"	1/4"
	117-44	1/4"	1/4"
	117-66	3/8"	3/8"

Male Female Adaptor				
	Part no:	Tube OD	Thread	
	MF1622	M16	M22	
	120-2	1/8"	1/8"	
	120-4	1/4"	1/4"	
11111	120-4A	1/8"	1/4"	
	120-6	3/8"	3/8"	
	120-6A	1/4"	3/8"	
	120-8	1/2"	1/2"	
	120-8A	3/8″	1/2″	

PARTS LISTING

FITTINGS

BRASS PIPE (CONT...)

Close Nipple			
	Part no:	Thread Male	
	121-2	1/8"	
	121-4	1/4"	
	121-6	3/8"	
	121-8	1/2″	

Hex Nipple			
	Part no:	Thread Male	Thread Female
	122-2	1/8"	1/8"
	122-4	1/4"	1/4"
	122-4A	1/4"	1/8"
	122-6	3/8"	3/8"
HERE WARAN	122-6A	3/8"	1/4"
	122-8	1/2"	1/2"
	122-8A	1/2"	3/8"
	122-8-22	1/2″	M22

Street Tee			
	Part no:	Thread Male	Thread Female
	127-2	1/8"	1/8"
	127-4	1/4"	1/4"
	127-6	3/8"	3/8"
	127-8	1/2"	1/2"

FITTINGS

NYLON QUICK FIT

Union Imperial			
	Part no:	Tube OD	
	P60202	1/8"	
	P60203	3/16"	
	P60204	1/4"	
	P60206	3/8"	
	P60208	1/2"	

Union Metric			
	Part no:	Tube OD	
	P62M4	4mm	
	P62M6	6mm	
	P62M8	8mm	
	P62M10	10mm	
	P62M12	12mm	
	P62M14	14mm	
	P62M15	15mm	
	P62M16	16mm	

Union Tee				
	Part no:	Tube OD		
	P64M4	4mm		
	P64M6	6mm		
	P64M8	8mm		
	P64M10	10mm		
	P64M12	12mm		

Union Elbow			
	Part no:	Tube OD	
	P65M6	6mm	
	P65M8	8mm	
	P65M10	10mm	
	P65M12	12mm	

AIRBRAKE & INDUSTRIAL



Male Elbow			
	Part no:	Thread Male	Tube OD
	P69M104	1/4"	10mm
	P69M124	1/4"	12mm
	P69M126	3/8"	12mm
1 1 1 1 1 1 1 1 1 1 1 1 1 1 1 1 1 1 1 1	P69M128	1/2"	12mm
	P69M402	1/8"	4mm
	P69M602	1/8"	6mm
	P69M604	1/4"	6mm
	P69M802	1/8"	8mm
	P69M804	1/4″	8mm

Male Run Tee			
	Part no:	Thread Male	Tube OD
	P72M126	3/8"	12mm

Union Bulkhead				
	Part no:	Tube OD		
	P74M6	6mm		
	P74M8	8mm		
	P74M12	12mm		

FITTINGS

STEEL

Union Bulkhead Elbow			
	Part no:	Tube OD	
	BE66	6mm	
	BE88	8mm	
	BE1010	10mm	
	BE1212	12mm	

Union Bulkhead			
	Part no:	Tube OD	
	BH6	6mm	
	BH8	8mm	
	BH10	10mm	
	BH12	12mm	
	BH15	15mm	
	BH18	18mm	

Bulkhead Connector				
	Part no:	Thread Male	Tube OD	
	BH12-1/2	1/2" MPT	12mm	
	BHM2210	M22	10mm	
	BHM2212	M22	12mm	

Cutting Ring				
	Part no:	Tube OD		
	CR4	4mm		
	CR6	6mm		
	CR8	8mm		
	CR10	10mm		
	CR12	12mm		
	CR15	15mm		
	CR16	16mm		
	CR18	18mm		

PARTS LISTING

FITTINGS

STEEL (CONT...)

Male Elbow Taper				
	Part no:	Thread	Tube OD	
	E148	1/4"	8mm	
	E186	1/8"	6mm	
	E1215	1/2"	15mm	
	E1410	1/4"	10mm	
	E3812	3/8"	12mm	

Union Elbow				
	Part no:	Tube OD		
	EE66	6mm		
	EE88	8mm		
	EE1010	10mm		
	EE1212	12mm		
	EE1515	15mm		
	EE1818	18mm		

Male Elbow Metric				
	Part no:	Thread	Tube OD	
	EM126	M12	6mm	
	EM128	M12	8mm	
	EM148	M14	8mm	
	EM1210	M12	10mm	
III	EM1612	M16	12mm	
	EM2212	M22	12mm	
	EM2215	M22	15mm	
	EM2218	M22	18mm	

Standpipe Elbow				
	Part no:	Thread Female	Tube OD	
	ESV-12M	M18 x 1.5	12mm	

Hex Nipple				
	Part no:	Thread Female	Thread Male	
	HN2214	1/4"	M22	
	HN2212	1/2"	M22	
	HN2222	M22	M22	
	HN2226	M26	M22	
-				

Standpipe Tube Reducer				
	Part no:	Thread	Tube OD	
	KOR106L	M10	6mm	
	KOR108L	M10	8mm	
	KOR128L	M12	8mm	

Unions		
	Part no:	Tube OD
	LC9	9mm
	LC11	11mm
	LC44	4mm
	LC66	6mm
	LC88	8mm
	LC1010	10mm
	LC1212	12mm
	LC1515	15mm
	LC1818	18mm

Male Female Adapter				
	Part no:	Thread Male	Thread Female	
	MF168	M16	1/2"	
	MF422	1/4"	M22	
	MF622	3/8"	M22	
	MF1622	M16	M22	

AIRBRAKE & INDUSTRIAL

Tube Nut				
	Part no:	Tube OD		
	PN6	6mm		
	PN8	8mm		
	PN10	10mm		
A States	PN12	12mm		
	PN15	15mm		
-	PN18	18mm		

Hex Plug		
	Part no:	Thread
	P12	M12
CHARC	P14	M14
I HAND	P16	M16

Reducing Bush			
	Part no:	Thread Male	Thread Female
	RB2216	M22	M16
	RB2212	M22	1/2"
	RB22M12	M22	M12

Male Female Elbow			
	Part no:	Thread Male	Thread Female
Ū.,	SE2222	M22	M22

Socket			
	Part no:	Thread Male	Thread Female
	S0002	1/4"	1/4"
	S0003	3/8"	3/8"
	S0004	1/2"	1/2"
	S0010	M22	M22
	S0012	M22	1/2″

Branch Tee			
	Part no:	Thread Male	Tube OD
	TE12M22	M22	12mm

Union Tee				
	Part no:	Tube OD		
	TM6	6 x 6 x 6		
	TM8	8 x 8 x 8		
	TM10	10 x 10 x 10		
	TM12	12 x 12 x 12		
	TM15	15 x 15 x 15		
	TM18	18 x 18 x 18		
	TM868	8 x 6 x 8		
	TM10610	10 x 6 x 10		
	TM12612	12 x 6 x 12		
	TM15615	15 x 6 x 15		
	TM151015	15 x 10 x 15		

Tube Insert			
	Part no:	Tube OD	
	TS6	6 x 1mm	
	TS8	8 x 1mm	
	TS10	10 x 1mm	
	TS12	12 x 1mm	
	TS15	15 x 1mm	

Standpipe Branch Tee			
	Part no:	Thread Female	Tube OD
	TSB-12M	M18	12mm

PARTS LISTING

FITTINGS

STEEL (CONT...)

ANNIN

Standpipe Run Tee			
	Part no:	Thread	Tube OD
	TSV-12M	M16	12mm
	TSV-8M	M14	8mm

Male Connector Imperial			
	Part no:	Thread	Tube OD
	U146	1/4"	6mm
	U148	1/4"	8mm
	U186	1/8"	6mm
	U188	1/8"	8mm
	U1212	1/2"	12mm
	U1215	1/2"	15mm
	U1218	1/2"	18mm
	U3810	3/8"	10mm
	U1410	1/4"	10mm
	U1412	1/4"	12mm
	U3415	3/4"	15mm
	U3812	3/8"	12mm
	U3815	3/8"	15mm

Male Connector Metric			
	Part no:	Thread	Tube OD
	UM126	M12	6mm
	UM128	M12	8mm
	UM146	M14	6mm
	UM148	M14	8mm
	UM168	M16	8mm
	UM226	M22	6mm
	UM1210	M12	10mm
	UM1212	M12	12mm
	UM1410	M14	10mm
	UM1610	M16	10mm
	UM1612	M16	12mm
	UM1615	M16	15mm
	UM2210	M22	10mm
	UM2212	M22	12mm
	UM2215	M22	15mm
	UM2218	M22	18mm
	UM2618	M26	18mm

Test Connector Adapter			
	Part no:	Thread	Tube OD
	128-6	1/4"	3/8"
	128-M16	1/4"	M16
140 -	318-066-001	M16	Tube 12mm

Test Connector			
	Part no:	Thread	
	PWM2076	1/4″	
U			

Test Connector			
	Part no:	Thread	
	PWM2078	M18	
-			

FOOT VALVES

Foot Valve	
Part no:	KN22100
	Midland single type
	4 Inlet and 4 outlet ports
	Inlet 1/4" or 1/2", outlet 1/2"
	Repair kit RN10BX

Foot Valve	
Part no:	KN22100
	Midland single type
	4 Inlet and 4 outlet ports
	Inlet 1/4" or 1/2", outlet 1/2"
100	Repair kit RN10BX

AIRBRAKE & INDUSTRIAL



Foot Valve	
Part no:	KN22150
	Midland dual type
	2 Inlet and 2 outlet ports
	Inlet 3/8", outlet 3/8"
	Repair kit RN10HV
	MV2035

Foot Valve	
Part no:	MV2003
	Dual type
	461-307-479-0
	1 Inlet and 3, outlet ports
	Port size M22

Foot Valve		Foo
Part no:	KN22501	Par
	Midland dual type	
	Complete with treadle	
	2 Inlet and 2 outlet ports	
-A	Inlet 3/8", outlet 3/8"	
1	MV2037	

Foot Valve	
Part no:	KN22501
	Midland single type
	Complete with treadle
	4 Inlet and 4 outlet ports
	Inlet 1/4 or 1/2", outlet 1/2"
	MV2078

MV2001 Dual type
Dual type
461-315-008-0
1 Inlet and 1 outlet ports
Port size M16

Foot Valve	
Part no:	MV2002
A A A A A A A A A A A A A A A A A A A	Dual type
	461-319-018-0
	2 Inlet and 2 outlet ports
	Control port 4
	Port size M16

Foot Valve	
Part no:	MV2035
	Dual type
	2 Inlet and 2 outlet ports
	Inlet 3/8", outlet 3/8"
	KN22150

Foot Valve	
Part no:	MV2037
	Dual type
	Complete with treadle
	2 Inlet and 2 outlet ports
	Inlet 3/8", outlet 3/8"
	KN22501

Foot Valve	
Part no:	MV2064
	Dual type
	470-012-000-0
	Mercedes-Benz
	Hydraulic pneumatic
	With slave cylinder

Foot Valve	
Part no:	MV2078
	Single type
	E2 type
	Complete with treadle
	KN22600

PARTS LISTING

FOOT VALVES (CONT...)

Exhaust Brake Valve	
Part no:	332-005-001
I	Short stem
	Through floor mount
	Inlet M12, outlet M12

Exhaust Brake Valve	
Part no:	332-005-002
I	Long stem
	Through floor mount
	Inlet M12, outlet M13

Duplex	
Part no:	PWM747/A2-1000
, Catholic Market Contraction of the second se	Diameter 100mm
	Port size 1/8" male
	Max pressure 1000kPa
	Dual needle

Simplex Vacuum	
Part no:	PWM747/V1-100
	Diameter 100mm
	Port size 3/8" male

Duplex Vacuum	
Part no:	PWM747/V2-100
, Zinger ,	Diameter 100mm
	Port size 3/8" male
	Dual needle

GAUGES

Simplex	
Part no:	PWM1572A
	Diameter 60mm
	Port size 1/4" male
	Max pressure 100kPa

Simplex	
Part no:	PWM747/A1-400
	Diameter 100mm
	Port size 3/8" male
	Max pressure 400kPa

Simplex	
Part no:	PWM747/A1-1000
. Carlos .	Diameter 100mm
	Port size 3/8" male
	Max pressure 1000kPa

GEARBOX VALVES

Gearbox Control		
Part no:	MV2061	
6.00	Mercedes-benz, Iveco, MAN	
	571-003-104-0	
	4/2 Way	
	Control pressure 2bar	
	Ports M10 x 1	

Directional Control		
Part no:	MV2062	
	Mercedes-benz	
	ASA5910	
	3/2 Way	
	Turning knob	
	Lock nut and washer	
	Ports M10 x 1.5	

Range Change		
Part no:	MV2079	
	International Freightliner	
	KN3546	
	Fuller Gearbox	
	Push Pull Hi/Low	
	Ports 1/8"	

Transmission Slave	
Part no:	MV2094
	Fuller Gearbox
	A5000
	5 Port
	Ports 1/8"

GREASE NIPPLES

Thread	Part No.	Part No.	Part No.	Part No.	Part No.	Part No.
		P				ê
	Straight	45 °	90°	Button Head	Straight	Push-in
1/8" NPT	GN110	GN111	GN112	+	+	+
1/8" BSP	GN10A	GN11A	GN12A	GN19	+	+
1/4" BSP	GN21	GN22	GN23	GN20	+	+
1/4" UNF	GN13	GN14	GN15	+	GN16	+
5/16" BSF	GN17	GN18	+	+	+	+
5/16" Push in	+	+	+	+	+	GN25
3/8" BSF	+	+	+	GN24	+	+
3/8" BSP	GN41	+	+	+	+	+
6mm x 1m	GN29	GN30	GN31	+	+	+
8mm x 1m	GN35	GN36	GN37	+	+	+
8mm x 1.25m	GN26	GN27	GN28	+	+	+
10mm x 1m	GN38	GN39	GN40	+	+	+
10mm x 1.5m	GN32	GN33	GN34	+	+	+

PARTS LISTING

GREASE NIPPLES:

ASSORTMENT

Grease Nipple Assortment	
Part no:	G110
	Imperial
1982年1月1日	

Grease Nipple Assortment		
Part no:	GM110	
	Metric	
1985年前日第		

GREASE NIPPLES:

COUPLER

Hydraulic Coupler		
Part no:	1K	
	Grease gun	
	1/8" female pipe thread	

HAND CONTROL VALVES:

MANOUVERING VALVES

Manouvering Valves

Manouvering Valves	
Part no:	KN20061
-	Midland EGP body
	Push to open spring return to close
	Dash mount
	Inlet 1/8", outlet 1/8"

Sealco metal body

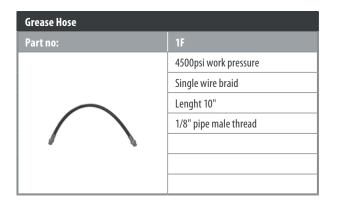
Inlet 1/8", outlet 1/8"

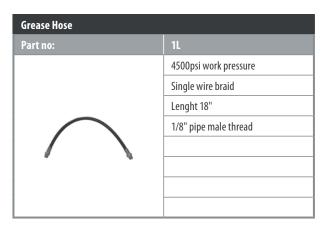
Dash mount

Push to open spring return to close

GREASE NIPPLES:

HOSES





HAND CONTROL VALVES:

TRAILER BRAKE CONTROL

Trailer Brake Control	
Part no:	5900GI
	Sealco
	Rotation type gradual increase in pressure
	Spring return
	Inlet 1/4", outlet 1/4"

AIRBRAKE & INDUSTRIAL



Trailer Brake Control	
Part no:	KN20561
J	Midland
	Gradual increase in pressure
	Lock when released
	Manuel return
	Inlet 1/4", outlet 1/4"
	Steering column mount

Trailer Brake Control	
Part no:	KN20562
	Midland
	Gradual increase in pressure
	No lock position
	Spring return
	Inlet 1/4", outlet 1/4"
	Steering column mount

Trailer Brake Control	
Part no:	MV2031
	Flick switch on/off lock position
	Dash mount
	Inlet 1/8" , outlet 1/8"
-	

Trailer Brake Control	
Part no:	MV2050
	TC2 type
	Rotation type gradual increase in pressure
	Dash mount
	Spring return
	Inlet 1/4", outlet 1/4"

HAND CONTROL VALVES:

SPRING BRAKE CONTROL

Spring Brake Control	
Part no:	KN20021
	Midland
	Push to release
	Pull to park
	Pops to park below 2.75bar
	Inlet 1/8", outlet 1/8"
	Yellow knob
	MV2033

Spring Brake Control	
Part no:	KN20025
	Midland
	Push to release
	Pull to park
	Pops to park below 2.75bar
	Inlet 1/8", outlet 1/8"
	Red knob
	MV2034

Spring Brake Control	
Part no:	KN20031
	Midland
	Push to release
	Pull to park
	Pops to park below 2.75bar
	Inlet 1/8", outlet 1/8"
	Silver knob
	MV2039

Spring Brake Control	
Part no:	KN20035
	Midland
	Push to release
	Pull to park
	Pops to park below 1.37bar
	Inlet 1/8", outlet 1/8"
	Blue knob
	MV2032

HAND CONTROL VALVES:

SPRING BRAKE CONTROL (CONT...)

ANNIN

Spring Brake Control	
Part no:	MV2004
	961-701-110-0
	Rotation type
	Gradual reduction in pressure
	Spring return
	Inlet 1/4", outlet 1/4"
	3 Port

Part no:	MV2032
	(KN20035)
	Push to release
Transition of the second se	Pull to park
	Pops to park below 1.37bar
	Inlet 1/8", outlet 1/8"
	Blue knob

Spring Brake Control	
Part no:	MV2005
	961-703-001-0
	Rotation type
	Gradual reduction in pressure
	Spring return
	Inlet 1/4", outlet 1/4"
	2 Delivery ports, 1 supply port
	4 Port

Spring Brake Control	
Part no:	MV2033
	(KN20021)
	Push to release
	Pull to park
	Pops to park below 2.75bar
	Inlet 1/8", outlet 1/8"
	Yellow knob

Spring Brake Control	
Part no:	MV2023
	961-722-252-0
	Rotation type
	Gradual reduction in pressure
	Spring return
	Inlet 1/4", outlet 1/4"
	2 Delivery ports, 1 supply port

Spring Brake Control	
Part no:	MV2024
	DAF, Iveco, Scania, Volvo
	961-721-004-0
	Pull type spring return
	Two port side M14 x M1.5
	Input pressure 15bar
	Output pressure 7.5bar
	Centre bracket lock position

Spring Brake Control	
Part no:	MV2034
	(KN20025)
	Push to release
	Pull to park
	Pops to park below 2.75bar
	Inlet 1/8", outlet 1/8"
	Red knob

Spring Brake Control	
Part no:	MV2039
	(KN20031)
	Push to release
	Pull to park
	Pops to park below 2.75bar
	Inlet 1/8", outlet 1/8"
	Silver knob

AIRBRAKE & INDUSTRIAL

Spring Brake Control	
Part no:	MV2065
	Scania, MAN
	961-723-122-0
	3 Port side voss
	With test position
	Stroke 73
	Port size M16 x 1.5

Mercedes-Benz Actros 961-723-125-0 3 Port side voss

With test and lock position

Spring Brake Control

Spring Brake Control	
Part no:	MV2069
	Mercedes-Benz
	961-721-040-0
	2 Port spring return
	Input pressure 8.5bar
	Output pressure 7.5bar
	Port size M14 x 1.5

Spring Brake Control	
Part no:	MV2070
	Mercedes-Benz, DAF
	961-722-252-0
	3 Port left hand side bracket
	Stroke 73
	Test position
	Port size M14 x 1.5

Spring Brake Control	
Part no:	MV2071
	Mercedes-Benz
	961-722-284-0
	4 Port side
	Centre bracket
	Without test position
	Port size M14 x 1.5
	Stroke 73

Spring Brake Control	
Part no:	MV2072
	Mercedes-Benz
	961-722-264-0
	4 Port
	Side bracket
	Without test position
	Port size M14 x 1.5
	Stroke 73

The	Stroke 73
	Port size M16 x 1.5
Spring Brake Control	
Part no:	MV2067
	MAN
	961-723-118-0
×.	3 Port side voss
	With test and lock position

Stroke 73 Port size M16 x 1.5

Spring Brake Control	
Part no:	MV2068
	Mercedez-Benz
	961-721-000-0
	2 Port side
	Input pressure 8.5bar
	Output pressure 7.5bar
	Stroke 90
	Port size M14 x 1.5

HAND CONTROL VALVES:

SPRING BRAKE CONTROL (CONT...)

Spring Brake Control	
Part no:	MV2073
	Mercedes-Benz
	961-723-104-0
	3 Port side
	Centre bracket
	With test position
	Port size M14 x 1.5
	Stroke 73 with park position

HYDRAULIC BRAKE MASTER CYLINDER

Master Cylinder Tandem	
Part no:	H17853.1.1
	Mercedes-Benz
	3182950006
	Casting S5207
	Kit major RK1787

Master Cylinder Tandem	
Part no:	H19715.9.0
	Volkswagen Beetle
	113.611.021C
	Casting S19
	Kit major RK1953

Master Cylinder Tandem	
Part no:	H25794
	Mercedes-Benz
	000-430-640-1
	Casting S134
	Kit major RK2553


Master Cylinder Tandem	
Part no:	H31720.0.0
El se ?.	lveco
	2620411
	Casting S415
	Kit major 31540

Master Cylinder Tandem	
Part no:	H31732.0.1
	lveco
	2468158
	Casting S367
	Kit major rk31520
	Kit minor rk3179

Spring Brake Control	
Part no:	S99600B
	Sealco
	Pull to release
I	Push to park
	Pops to park below 2bar
	Inlet 1/4", outlet 1/4"

Spring Brake Control	
Part no:	17600B
	Sealco
	Push to release
	Pull to park
	Pops to park below 2.75bar
	Supply port 1/8"
	Control port 1/8"
	Delivery port 1/4″

AIRBRAKE & INDUSTRIAL



Master Cylinder Tandem	
Part no:	H34703.0.0
	Daimler
	002-430-410-1
	Casting S406
	Kit major RK3450

HYDRAULIC CLUTCH:

MASTER CYLINDER

Clutch Master Cylinder	
Part no:	KG19046.1.2
	Mercedes-Benz
	000-295-770-6
	Casting S5091
	Kit minor RK19547

Clutch Master Cylinder	
Part no:	KG23021.1.2
	Mercedes-Benz 2517
	000-810-059-8
	Casting S5372
	Kit minor RK23718

Clutch Master Cylinder	
Part no:	KG23027.0.1
	MAN
	81-307-156-111
	Casting S5536K
	Kit major RK23722

Clutch Master Cylinder	
Part no:	KG2-3401.0.1
-	lveco/MAN
	81-307-156-037
	Casting S5307
	Kit minor RK34502

Clutch Master Cylinder	
Part no:	KG23712.1.4
	MAN
	81-307-156-065
	Casting S5294
	Kit major RK23720

Master Cylinder Tandem	
Part no:	H38933.0.8
	Mercedes-Benz
	002-430-820-1
	Casting S5019
	Kit major RK38542

Master Cylinder Tandem	
Part no:	H38944.0.2
ala ta da	Mercedes-Benz
	003-430-300-1
	Casting S5154
	Kit major RK3892

Master Cylinder Tandem	
Part no:	H42900.0.1
aing all ages	Mercedes-Benz
	003-430-320-1
	Casting S5179
	Kit major RK4251

PARTS LISTING

HYDRAULIC CLUTCH:

MASTER CYLINDER (CONT...)

Clutch Master Cylinder	
Part no:	KG23791.1.2
	MAN
	81-307-156-011
	Casting S5570
	Kit minor RK2381

Clutch Master Cylinder	
Part no:	KG23799.1.1
	MAN
	81-307-156-049
	Casting S5248
	Kit major RK2388

Clutch Master Cylinder	
Part no:	KG2394.1.12
	lveco/DAF
	2479001
	Casting S5138
	Kit major RK23732

Clutch Master Cylinder	
Part no:	KG2395.1.3
-	Mercedes-Benz
	Casting S5185K
	Kit major RK23714
	Kit minor RK23513



Clutch Master Cylinder	
Part no:	KG2397.1.6
	Renault
	281-100-100-210
	Casting S5199K
	Kit major RK23732

Clutch Master Cylinder	
Part no:	KG25794.1.3
	MAN
	81307-156-066
	Casting S6066
-	Kit major RK25714

Clutch Master Cylinder	
Part no:	KG2602.1.1
	Mercedes-Benz
	001-295-08-06
	Casting \$5373
	Kit minor RK26504

Clutch Master Cylinder	
Part no:	KG2604.1.1
	Mercedes-Benz
	001-295-30-06
	Casting S5373
	Kit minor RK26504

Clutch Master Cylinder	
Part no:	KG2605.1.1
	Mercedes-Benz
	001-295-64-06
	Casting S5477
	Kit major RK26700

Clutch Master Cylinder	
Part no:	KG28706.1.1
	MAN
	81-307-156-084
	Casting S5424
	Kit major RK28700

AIRBRAKE & INDUSTRIAL

HYDRAULIC CLUTCH:

SLAVE CYLINDER

Clutch Slave Cylinder	
Part no:	KN25042A1
	Mercedes-Benz
	001-295-43-07
	Casting S6430
	Seal H25310

Clutch Slave Cylinder	
Part no:	KN25021D1
anniperie	Fiat, lveco
	002-295-15-07
	Casting S6167
	Kit minor RK25078

Clutch Slave Cylinder	
Part no:	KN28013A1
	MAN
	81-307-166-020
	Casting S6271
	Kit minor RK28018

Clutch Slave Cylinder	
Part no:	KN28014C1
-	MAN
	81-307-166-055
	Casting S6369
	Kit major RK28814K

Clutch Slave Cylinder	
Part no:	KN28020D1
	Mercedes-Benz
	001-295-20-07
	Casting S6430
	Kit major RK28013K

Clutch Slave Cylinder	
Part no:	KN28024E1
	Mercedes-Benz
	Casting S6501

Clutch Slave Cylinder	
Part no:	KN2895A1
	Mercedes-Benz
	000-295-83-07
	Casting S6205K
	Kit minor RK28021

Clutch Slave Cylinder	
Part no:	KN3406E77
	Magirus Deutz/Iveco
	5177-52-25-50
	Casting S6173
	Kit minor RK3429

Clutch Slave Cylinder	
Part no:	KN3805J1
	Mercedes-Benz
	001-295-03-07
	Casting S6197K
	Kit major RK38816K
	Kit minor RK3848

Clutch Slave Cylinder	
Part no:	KN3890A1
	lveco
	4459140
	Casting S6292
	Kit minor RK3846

Clutch Slave Cylinder	
Part no:	KN3895B1
	Mercedes-Benz
	001-295-10-07
	Casting S6405
	Kit major RK38816K

HYDRAULIC CLUTCH:

SLAVE CYLINDER (CONT...)

Clutch Slave Cylinder	
Part no:	N24802C1
20	Mercedes-Benz
	000-296-01-07
	Casting 56284
	Kit major RK2413

Clutch Slave Cylinder	
Part no:	N24803C1
707	Mercedes-Benz
	004-420-55-18
	Casting S6284
	Kit minor RK2413

Wheel Cylinder	
Part no:	R4101A30
	MAN
	81504-056-085
	Casting S6511
	Kit minor RK4149

Wheel Cylinder	
Part no:	R4192B1
101	Mercedes-Benz
	003-420-77-18
	Casting S6102
	Kit minor RK4114
	Kit major RK4149K

HYDRAULIC WHEEL CYLINDER

Wheel Cylinder	
Part no:	R22036A1
-100-	Daimler
	395-34-0820
	Casting S6008K
	Kit major RK22069K

Wheel Cylinder	
Part no:	R3102A1
	MAN
	90-810-845-631
	Casting S54
	Kit major RK31038K


Wheel Cylinder	
Part no:	R3898B1
	Mercedes-Benz
	90-810-845-631
	Casting S6046
-	Kit major RK3835K

Wheel Cylinder	
Part no:	R44024A1
×(1,0,1)*	Mercedes-Benz
	009-420-15-18
	Casting S6508
	Kit major RK44042K

Wheel Cylinder	
Part no:	R4601A1
	Mercedes-Benz
	001-420-46-18
	Casting S680
	Kit major RK4611K

Wheel Cylinder	
Part no:	R4604D1
	Mercedes-Benz
	002-420-20-18
	Casting S6044
	Kit major RK4611K

AIRBRAKE & INDUSTRIAL



Wheel Cylinder	
Part no:	R5091C1
(660)	Mercedes-Benz
	000-420-71-18
	Casting S6045
	Kit major RK5024K

LOAD	SENSING	VALVES
------	---------	--------

Load Sensing Linkage	
Part no:	ASA5081A
	Axle rubber linkage

Load Sensing	
Part no:	MV2026
	Spring suspension
	475-701-020-0
	No in shot
	Ports M22

Relay Load Sensing	
Part no:	MV2087
	MAN F2000
	475-710-016-0
	Port 1 and 2, M22
	Port 4 M16
	Control angle 60°

Buffer Kit	
Part no:	PWM1220/BK/2
-7-	No rods
	No linkages

Cable and Spring	
Part no:	03-0386-09
	Grau load sensing
	Fits 601-013-011

Spring Box	
Part no:	433-302-002-0
	Spring Box
-	

	Mercedes-Benz
	003-420-98-18
	Casting S6243
	Kit major RK5024K

R5098A1

Wheel Cylinder

HYDRAULIC WHEEL CYLINDER: FLUID RESERVOIR

Brake Fluid Reservoir	
Part no:	A8000
	Brake Fluid Reservoir

Brake Fluid Reservoir	
Part no:	A8029
	Brake Fluid Reservoir

LOAD SENSING VALVES (CONT...)

Load Sensing Linkage	
Part no:	475-701-712-2
- Canada	Arm and rubber

Relay Load Sensing	
Part no:	475-710-036-0
	Wabco General Truck Trailer
	Without arm
	Inlet M16/M22
	Outlet M22

Relay Load Sensing	
Part no:	475-711-024-0
	Air suspension Wabco, Mercedes-Benz
	Control pressure 0.6-4.3bar
	Inlet M16/M22
	Outlet M22

Load Sensing	
Part no:	475-714-510-0
	Air suspension Wabco
	Control pressure 0.4-3.6bar
	No relay function
	Port 1 and 2, M22
	Port 4 and 41, M16

Load Sensing	
Part no:	601-013-011
	Static spring suspension
	Grau
	Ports M16
	Cable and spring

Relay Load Sensing	
Part no:	61-30-020-0
	Spring suspension
	475-710-036-0
	With arm
	Inlet M16/M22
	Outlet M22

PRESSURE SWITCHES


D Type Compressor	
Part no:	PWM3365/1
	FHG-12 2 pole
	Cut out range 485-1035kPa
	Differential 205kPa
	Thread 1/4″ x 6mm


D Type Compressor	
Part no:	PWM3365/B
	FHG-2
	Cut out range 275-690kPa
	Differential 140kPa
	Thread 1/4″ x 6mm

Vacuum	
Part no:	Т369А/В
de la	Closes with drop in vacuum
	Port 1/4" mate

Low Pressure	
Part no:	13241A
6	Midland type
	Closes below 4.5bar
	Port size 1/4" mate

AIRBRAKE & INDUSTRIAL





Protection Valve	
Part no:	MV2007
	434-100-125-0
	With reverse flow
	Opening pressure 450kPa
	Port size M22 female

Protection Valve	
Part no:	MV2008
	434-100-104-0
	No reverse flow
	Opening pressure 550kPa
	Port size M22 female

PROTECTION VALVES:

ADJUSTABLE PROTECTION VALVES

Protection Valve	
Part no:	KN31000
	Midland
	Limited reverse flow 310kPa
	Opening pressure 450kPa
	Port size 1/4" female

Protection Valve	
Part no:	1300
	Sealco
	Adjustable 20-70psi
	Opening pressure 4bar
	Port size 1/4" female
	Nominal closing 60psi

Protection Valve	
Part no:	MV2006
	434-100-124-0
	No reverse flowt
	Opening pressure 450kPa
	Port size M22 female

Protection Valve	
Part no:	434-100-122-0
	Wabco
	No reverse flow
	Opening pressure 450kPa
	Port size M22

PARTS LISTING

PROTECTION VALVES:

FOUR CIRCUIT PROTECTION VALVES

Protection Valve

Protection Valve	
Part no:	MV2010
	7 Port 4 circuit
	934-702-221-0
	Inlet port M22
	Outlet port M16
	20bar

MV2018 7 Port 4 circuit 934-702-210-0 Inlet port M22 Outlet port M16

10bar

Protection Valve	
Part no:	MV2020
	5 Port 4 circuit
	934-702-320-0
	Inlet port M22
	Outlet port M16
	20bar

Protection Valve	
Part no:	MV2021
	5 Port 4 circuit
	934-702-300-0
	Inlet port M22
	Outlet port M16
	20bar

Protection Valve	
Part no:	MV2043
	5 Port 4 circuit
	934-702-250-0
	Inlet port M22
	Outlet port M16
	20bar

Protection Valve		
Part no:	MV2019	
	7 Port	
	934-702-221-0	
	Inlet port M22	
	Outlet port M16	
	8.5bar	

Protection Valve	
Part no:	MV2074
	6 Way
	934-705-005-0
	Inlet port M22
	Outlet port M22
	8.5bar
-	

AIRBRAKE & INDUSTRIAL

PROTECTION VALVES:

TRACTOR PROTECTION VALVES

Tractor Protection

Tractor Protection	
Part no:	KN34050
	Midland
	3 Line with quick release
	Emergency port 3/8"
	Service port 1/2"
	Trailer emergency port 1/2"
	Trailer service port 1/2"

Quick Release	
Part no:	1602100
	Delivery port 1, 3/8"
	Inlet port 1/2"
	Delivery port 2, 3/8"
	Repair kit 229813
	Repair kit 229813L large seal

Quick ReleasePart no:356-006-011Delivery port 1, M22Inlet port M22Inlet port M22Delivery port 2, M22Repair kit 229813Repair kit 229813L large seal

Quick Release Wabco	
Part no:	973-500-000-0
	Delivery port 1, M22
	Inlet port M22
	Delivery port 2, M22
	Repair kit 229813
	Repair kit 229813L large seal

Part no: KN34060 Midland 2 Line with quick release Emergency port 3/8" Service port 1/2" Trailer emergency port 1/2" Trailer service port 1/2" Image: Service port 1/2"

QUICK RELEASE VALVES

Limiting and Quick Release	
Part no:	MV2088
	LQ 2 Type
	Ports 1/2", 1/4"
	229507

QUICK RELEASE VALVES: REACTION VALVES

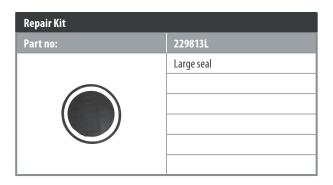
Vacuum over Hydraulic	
Part no:	MAG2733-001-00
ł	Twin line inverted
	Dual hydraulic circuit

PARTS LISTING

QUICK RELEASE VALVES:

REPAIR KITS

Repair Kit for 1602100	
Part no:	229813
	Standard seal



REGULATORS

Regulators	
Part no:	R 4
	Gauge 1/8"BSP port
	Pressure range 0-11bar
	Thread 1/4" female

Regulators	
Part no:	R 8
	Gauge 1/4"BSP port
	Pressure range 0-11bar
	Thread 1/2" female

Regulators	
Part no:	21241
Ť	Gauge 1/8"BSP port
	Pressure range 0-11bar
	Thread 1/2" female

QUICK RELEASE VALVES:

ADAPTOR KNICK VALVE

Knick Valve	
Part no:	356-005-102
	DAF/Iveco, MAN, Mercedes-Benz
	Pressure range 0.6-0.8bar
	Port M22

RELAY VALVES

Relay Valve	
Part no:	KN28060
	Midland 2 delivery ports
	Supply port 1/2"
	Delivery port 3/8"
	Control port 3/8"
	Repair kit rN10hk

Relay Valve	
Part no:	MV2011
	Square relay
	Supply port M22
	Delivery port M22
	Control port M22

AIRBRAKE & INDUSTRIAL



Relay Valve	
Part no:	MV2012
	Square relay
	Supply port M16
	Delivery port M22
	Control port M16

Relay Valve	
Part no:	MV2084
	Square relay
	973-011-001-0
	Park brake
	Thread voss
	Port 1 and 2 M22
	Port 4 M16

Relay Valve	
Part no:	11900
	Air starter Sealco
M	Supply port 1 and 1/2"
	Delivery port 1 and 1/2"
	Control port 1/4"

Relay Valve	
Part no:	280375
	Standard R6
	Supply port 1/2"
	Delivery port 3/8"
	Control port 1/4"
	Repair kit 280856/M
0.0	

Relay Valve	
Part no:	6900
	Air starter Sealco
	Supply port 1"
	Delivery port 1"
	Control port 1/4"
	Repair kit 6900-5

Relay Valve	
Part no:	9125
	Sealco
	Supply port 1/2"
	Delivery port 3/8"
	Control port 1/4"

Relay Valve	
Part no:	973-001-010-0
	Wabco square relay
L JE M	Supply port M22
	Delivery port M22
	Control port M22

PARTS LISTING

RELAY VALVES:

RELAY EMERGENCY VALVES

Emergency Relay	
Part no:	KN30400
	Midland
	Supply port 1/4"
	Delivery port 3/8"
	Service port 1/4"
	Reservoir port 3/4"
	Repair kit RN10HL

Emergency Relay	
Part no:	110139
	Sealco with advance
	Supply port 3/8"
	Delivery port 3/8"
	Service port 3/8"
	Reservoir port 3/4"
all a	

Emergency Relay	
Part no:	MV2082
	Ports M22
	971-002-150-0
	With Adjustable Predominance
	Ratio Version
	Maximum Operating Pressure 10bar
THAT.	

Part no: MV2083 Ports M22 Port 4 M16 971-002-300-0 Without Predominance With dump Maximum Operating Pressure: 8.5bar	Emergency Relay	
971-002-300-0 Without Predominance With dump	Part no:	MV2083
Without Predominance With dump		Ports M22 Port 4 M16
With dump		971-002-300-0
		Without Predominance
Maximum Operating Pressure: 8.5bar		With dump
		Maximum Operating Pressure: 8.5bar

Emergency Relay	
Part no:	281864
	Standard re6
	Supply port 1/4"
	Delivery port 3/8"
	Service port 1/4"
SHID!	Reservoir port 3/4"

Emergency Relay	
Part no:	110205A
	Sealco with advance
6.3	Supply port 1/4"
	Delivery port 3/8"
TO CONCO	Service port 1/4"
	Reservoir port 3/4"
San Star	

AIRBRAKE & INDUSTRIAL



RELAY VALVES:

VACUUM RELAY VALVES

Relay Vacuum

Relay Vacuum	
Part no:	PV48A
	Inverted non standard
	Upright
	Supply port 1/2"
	Delivery port 3/4"
	Service port 1/8"
	Reservoir port 1"

PV48V

Upright Supply port 1/2" Delivery port 3/4" Service port 1/8" Reservoir port 1"

Inverted standard

Relief Valve Part no: WM342B Williams control Reservoir mounted Adjustable Cut out pressure 10bar

SLACK ADJUSTERS:

AUTOMATIC SLACK ADJUSTERS

Automatic Slack	
Part no:	14151
	37 Spline universal trailer
	Lever length 127mm/152mm
	Pin hole 14mm

SAFETY VALVES

Relief Valve	
Part no:	KN31200
Care S	Reservoir mounted
	Cut out pressure 10bar
	Port size male 1/4"

Relief Valve	
Part no:	MC820238
	Japanese
	Port size male 1/4" JIS

SLACK ADJUSTERS:

MANUAL SLACK ADJUSTERS

Straight	
Part no:	N21155PC
	37 Spline
	Lever length: 102mm/127mm/152mm
	Pin hole 12.7mm

Straight	
Part no:	2010
	10 Spline
	Lever length: 127mm/152mm/178mm
	Pin hole 12.7mm

PARTS LISTING

SLACK ADJUSTERS:

MANUAL SLACK ADJUSTERS (CONT...)

Straight	
Part no:	2021
	28 Spline rockwell
	Lever length 140mm/165mm
	Pin hole 12.7mm

Straight	
Part no:	2057
E E E E	27 x 27 square
	Lever length 127mm/152mm
	Pin hole 12.7mm

SPRING BRAKES:

DIAPHRAGMS

Diaphragm	
Part no:	234099
	Туре 20

Diaphragm	
Part no:	234100
	Туре 24

Diaphragm	
Part no:	234101
	Туре 30

SOLENOID VALVES

Solenoid Valve	
Part no:	SAS-302
and the	2-3 Way 24V
	Inlet supply 1/4 jis
	Oulet supply 1/4 jis



Diaphragm	
Part no:	234226
	Туре 12

AIRBRAKE & INDUSTRIAL

Diaphragm	
Part no:	234362
	Туре 36



Diaphragm	
Part no:	234101LS
	Туре 30
	Long stroke

Spring Brake	
Part no:	2424COMB
	Type 24 service
	Type 24 spring
	Stroke length 57mm
	Port size 3/8 female
	Clevis pin diameter 12.7mm

Spring Brake	
Part no:	2430COMB-64MM
	Type 24 service
	Type 30 spring
	Stroke length 64mm
	Port size 3/8 female
	Clevis pin diameter 12.7mm

Spring Brake	
Part no:	3030COMB
	Type 30 service
	Type 30 spring
	Stroke length 66mm
	Port size 3/8 female
	Clevis pin diameter 15.8mm

SPRING BRAKES:

DOUBLE DIAPHRAGMS

Spring Brake	
Part no:	16/24-2000
	Type 16 service
	Type 24 spring
	Stroke length 57mm
	Port size 3/8 female
	Clevis pin diameter 12.7mm

Spring Brake	
Part no:	2024COMB
	Type 20 service
	Type 24 spring
	Stroke length 57mm
	Port size 3/8 female
	Clevis pin diameter 12.7mm

Spring Brake	
Part no:	3636COMB
	Type 36 service
	Type 36 spring
	Stroke length 75mm
	Port size 3/8 female
	Clevis pin diameter 12.7mm

Spring Brake	
Part no:	9/16-2000
	Type 9 service
	Type 16 spring
	Stroke length 45mm
	Port size 3/8 female
	Clevis pin diameter 12.7mm

PARTS LISTING

SPRING BRAKES:

PISTON DIAPHRAGMS

Spring Brake	
Part no:	KSC50HBBC175NN
	Type 50 service
	Type 50 spring
	Front 50 service
	Port size 3/8

Spring Brake	
Part no:	30/30PD
	Type 30 service
	Type 30 spring
	Stroke length 66mm
	Port size M16
	Clevis pin diameter 14mm

Spring Brake	
Part no:	KSM2460GC800YN
()	Type 24 service
	Type 60 spring
	Rear 24 service
	Port size 3/8
	Clevis pin diameter 12.4mm

Spring Brake	
Part no:	KSM3060GC800YN
	Type 30 service
	Type 60 spring
	Rear 30 service
	Port size 3/8
	Clevis pin diameter 12.4mm

Spring Brake	
Part no:	16/24PD
	Type 16 service
	Type 24 spring
	Stroke length 57mm
	Port size M16
	Clevis pin diameter 12.7mm

Spring Brake	
Part no:	24/24PD
	Type 24 service
	Type 24 spring
	Stroke length 57mm
	Port size M16
	Clevis pin diameter 13mm


SPRING BRAKES:

PISTON

Spring Brake	
Part no:	565
	Bz type
	Long stroke
-	125mm diameter service
	Port size M16

SPRING BRAKES:

REPAIR KITS



AIRBRAKE & INDUSTRIAL


TRAILER CONTROL VALVES

Trailer Control	
Part no:	MV2013
	Automatic dump
	973-002-520-0
	Predominance none
	Port size M16

UNLOADER VALVES

Unloader Valve	
Part no:	MV2016
	No check valve
	975-303-474-0
ĊĊ	Extra port for air dryer 4 port
	Tyre inflater
	Cut out pressure 8.1bar
. 618	Port size M22 female

Trailer Control	
Part no:	MV2014
	Automatic dump
	973-002-521-0
	Predominance 0.2bar adjustable
	Port size M16



Trailer Control	
Part no:	MV2015
	Mercedes-Benz, Iveco, MAN
1	973-002-000-0
	No automatic dump
	Predominance 0.6bar
	Port size M22

Trailer Control	
Part no:	MV2075
	Mercedes-Benz, MAN, Powerliner
	973-009-001-0
	Automatic dump
	Predominance 0.3bar adjustable
	Port size M22
C-THE	

UNLOADER VALVES: GOVERNOR VALVES

GOVERNOR VALVES

Governor Valve	
Part no:	MV2038
	D2 Туре
	Ports 1/8"
	Cut in pressure 85psi
	Cut out pressure 110psi

Governor Valve	
Part no:	KN18530
	Midland D2
	Ports 1/8"
	Cut in pressure 85psi
	Cut out pressure 110psi
Land 5	

UNLOADER VALVES:

GOVERNOR VALVES (CONT...)

Governor Valve	
Part no:	MC802149
	Japanese
	Inlet Port 1/2" Male
	Outlet Port 1/2" Male
	8.5-7.6bar

WILLIAMS CONTROLS:

THROTTLE CONTROL VALVES

Throttle Control	
Part no:	WM453M
	Air type
	One inlet
	One outlet
	Through floor mount
	With treadle
	Port size 1/4" NPTF
	Repair kit 119279


WILLIAMS CONTROLS:

AIR/HYDRAULIC REACTION VALVE

Reaction Valves	
Part no:	WM388-105
	Air type
	One inlet
	Supply pressure 150psi
	Port size 1/4" NPTF

Reaction Valves		
Part no:	WM388UICID	
	Air type	
	One inlet	
	Supply pressure 150psi	
	Port size 1/4" NPTF	

Reaction Valves		
Part no:	WM512C	
	Hydraulic type	
	Low pressure one inlet	
	Port sae6 straight	
	Repair kit W19280	



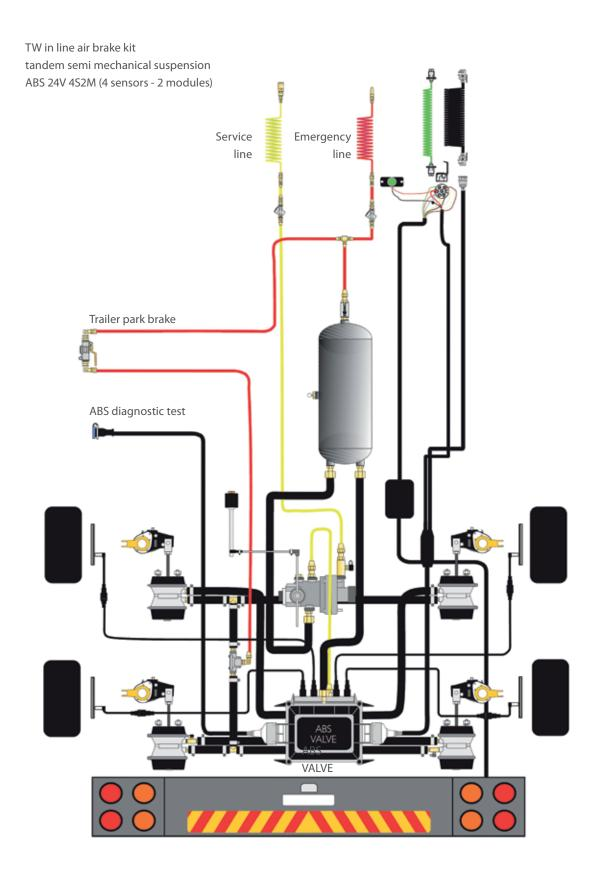
Throttle Control

art no:	WM515C
	Hydraulic type
	One inlet
	One outlet
	Through floor mount
	With treadle
	Port size 1/4" NPTF
	Repair kit 119305

Throttle Control		
Part no:	WM90-DX	
	Air type	
	One inlet	
	One outlet	
	Through floor mount	
	No treadle	
	Port size 1/4" NPTF	
	Repair kit 117103	

TECH INFO





TERMS & CONDITIONS

WARRANTY POLICY

- 1. This warranty is expressed in lieu of all other warranties and representations express or implied.
- 2. Torre Automotive PTY Ltd warrants that all Airbrake and Industrial products supplied to its customers comply with the relevant industry quality standards.
- 3. Torre Automotive warrants all Airbrake and Industrial products for a minimum period of 12 months from date of purchase subject to specific restrictions and or warranty limitations which are detailed below.
- 4. The Torre Automotive warranty covers all manufacturing defects, but does not cover normal deterioration of a product through normal use. Torre Automotive warrants that the products manufactured and or distributed shall be free from defects in material and workmanship.
- 5. Any product, in respect of which a manufacturing defect has been found, may be returned to Torre Automotive within its warranty period in order for it to be repaired or replaced or to have the purchase price of the product repaid, at Torre Automotive's discretion. The replacement unit will be similarly warranted but only for the balance of the duration of the original warranty.

CONSUMER PROTECTION ACT WARRANTIES

- 6. In terms of the Consumer Protection Act No. 68 of 2008 (CPA), in the event that a product supplied by Torre Automotive is unsuitable for its intended purpose, of poor quality, not in good working order, defective, sub-standard or wears out before the reasonable service life of the product and the product is returned to Torre Automotive within six months after delivery of the product to the buyer, Torre Automotive will:
 - a. Repair the product;
 - b. Replace the product; or
 - c. Refund the price of the product.
- 7. In terms of the CPA, if Torre Automotive is directed to repair the product and, within 3 months after that repair, that repair is ineffective or a further problem with the product is discovered, Torre Automotive will then replace the product or refund the price of the product.
- 8. Torre Automotive will have the right not to provide the remedies set out above to the extent that the CPA does not oblige Torre Automotive to do so in the circumstances of a particular case.

GENERAL CONDITIONS, RESTRICTIONS & LIMITATIONS

- 9. The buyer of the product must make use of Torre Automotive's returns policy and claims procedure, available on its website www.torreautomotive.co.za, or available directly from the company or any of its representatives. Except to the extent impermissible in terms of the CPA, no warranty claims will be approved by Torre Automotive unless these returns policy and claims procedures are followed.
- 10. Notwithstanding the returns policy but subject to the CPA, Torre Automotive reserves the right to at any stage reject the return of goods should it feel that the goods have been abused or that the goods have deteriorated through excessive use within the warranty period. Torre Automotive shall then have the option to return the rejected goods to the buyer.
- 11. Torre Automotive shall not be liable for damages resulting from delays in shipment or inability to ship due to normal production and shipment delays or those resulting from acts of God, fires, floods, wars, sabotage, accidents, labour disputes or shortages, plant shutdown or equipment failure, voluntary or involuntary compliances with any law, order, rule or regulation of governmental agency or authority; or inability to obtain material (including power and fuel), equipment or transportation, or arising from any other contingency, circumstances or event beyond the control of Torre Automotive.
- 12. All Torre Automotive products are fit for the purpose for which they have been supplied. In the case of products listed in this catalogue, products should only be used in the vehicles described and under the operating conditions appropriate to these vehicles. The warranty applies only to goods where the user can prove that such goods became defective in normal and proper use.
- 13. Except to the extent permissible in terms of the CPA, Torre Automotive will not be liable for any loss of profit or any consequential loss or damage, from whatever cause arising, including loss of any labour or fitment costs.
- 14. The above warranty only applies within the warranty period, and when proof of purchase can be verified. A copy of the customer's original purchase invoice is required for all warranty claims. The customer's details should be provided with the claim.



Core Brands of TAS Parts and Components



HEAD OFFICE

JOHANNESBURRANDBURG TIME ACCESS AND AUTOMOTIVE SYSTEMS 23 STEVENS ROAD, BLAIRGOWRIE, RANDBURG South Africa Tel: +27(0)11 326 4146 Cel +27(0)82 375 3280 Fax: +27(0)11 781 4392

adriang@lantic.net

www.t-a-s.co.za www.timeandautomotive.co.za

